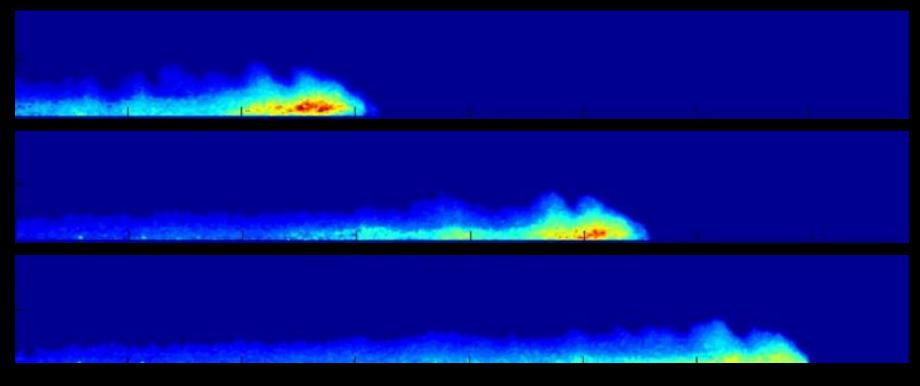
Density currents: theory and experimental results


XXXVI International School of Hydraulics, Jachranka 26rd May 2017

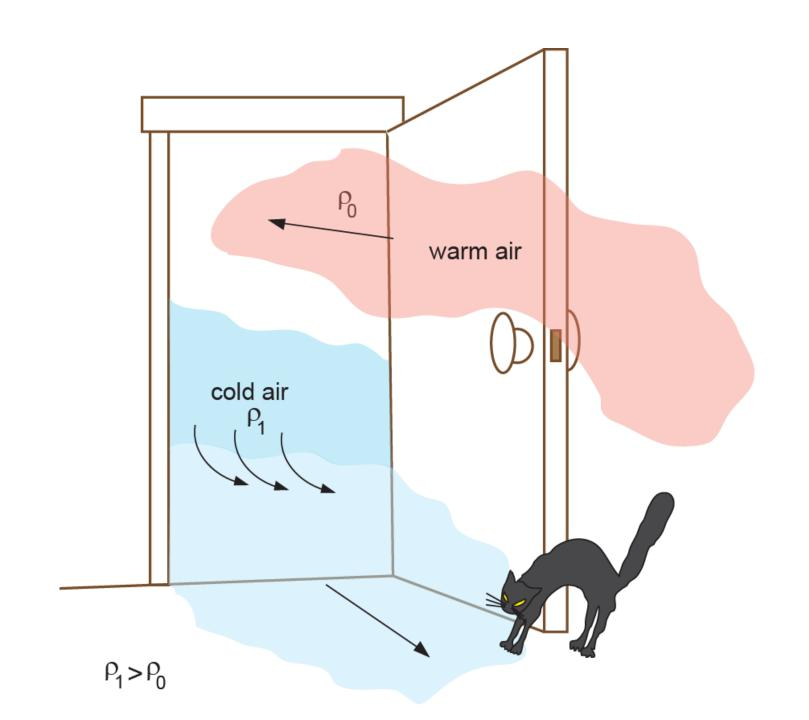


Mário J. Franca, mario.franca@epfl.ch École polytechnique fédérale de Lausanne



EFFECTS OF DENSITY





DEFINITION

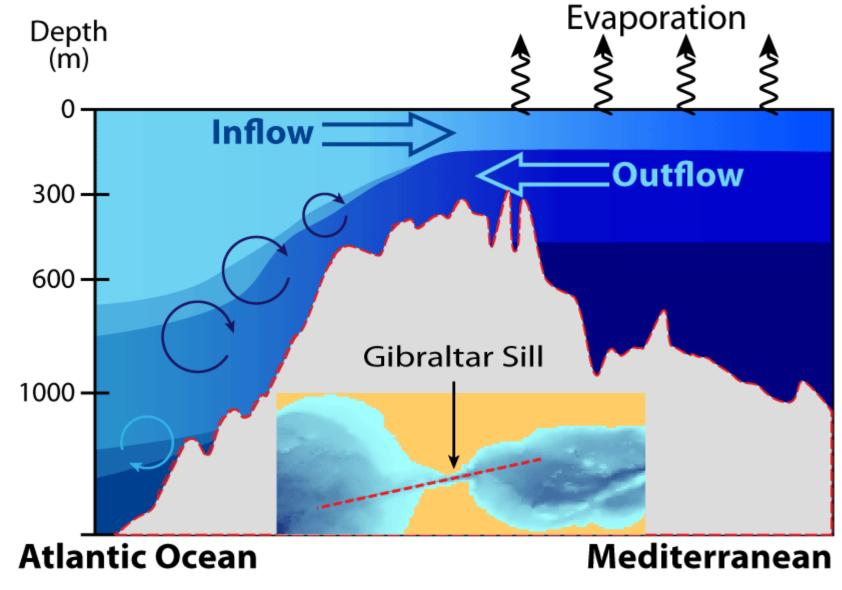
Gravity or density currents are **buoyancy driven flows** in which differences in density between two contacting fluids result from temperature gradients, dissolved substances or solid particles in suspension.







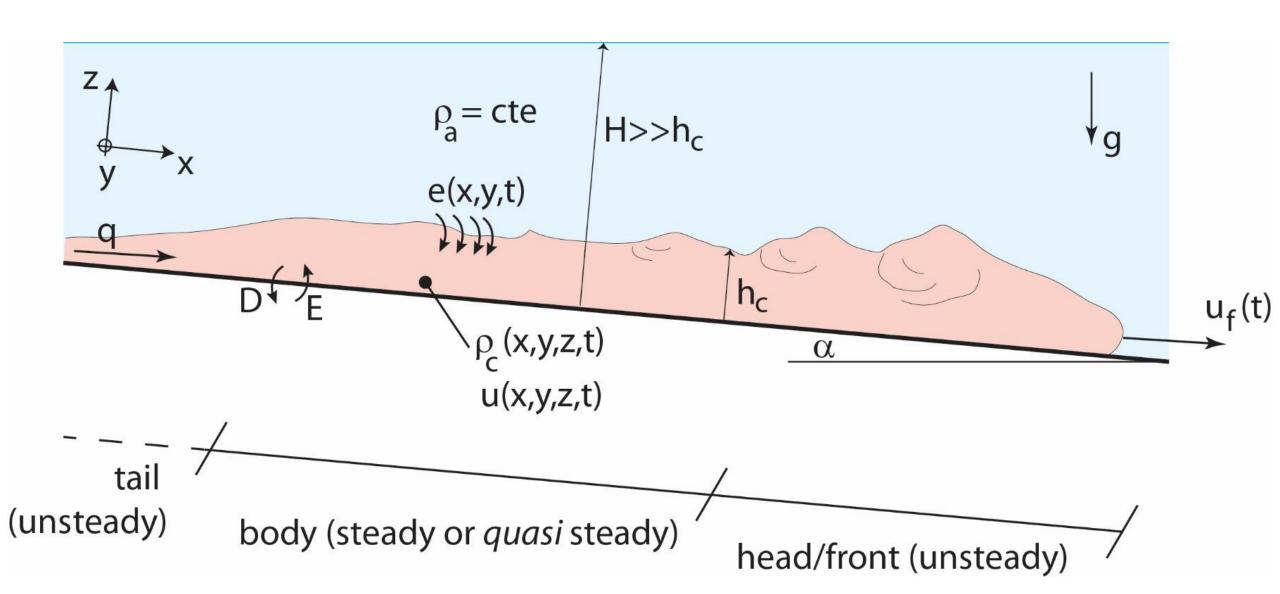
GIBRALTAR STRAIGHT



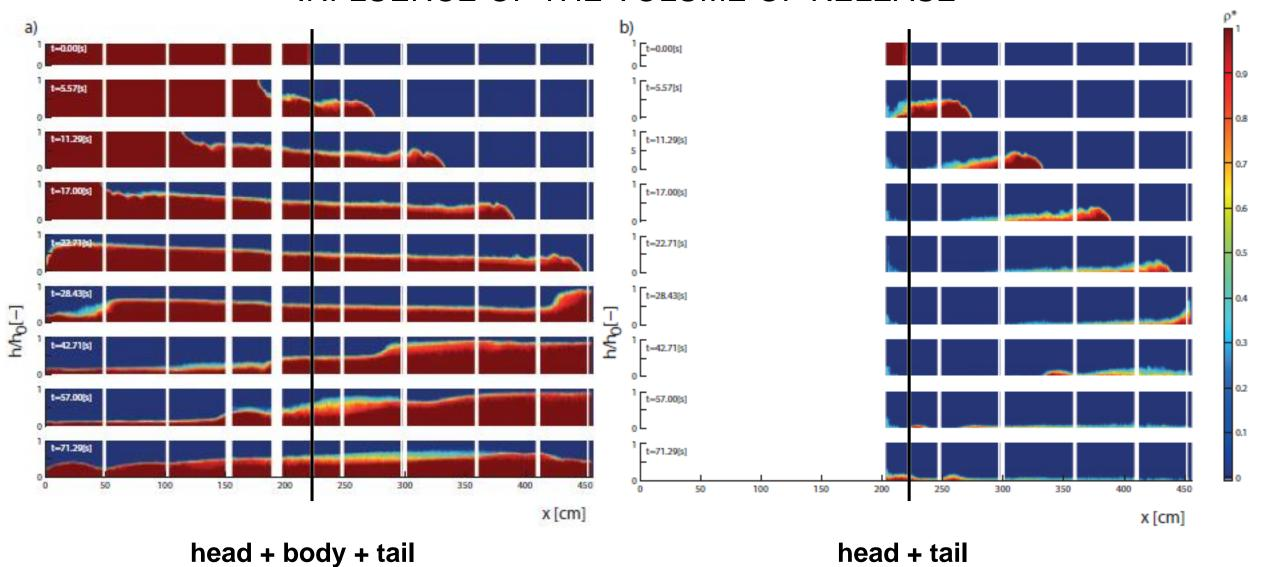
LOCK IN THE NAVIGATION CHANNEL OF IJMUIDEN (NL)



ANATOMY OF DENSITY CURRENTS

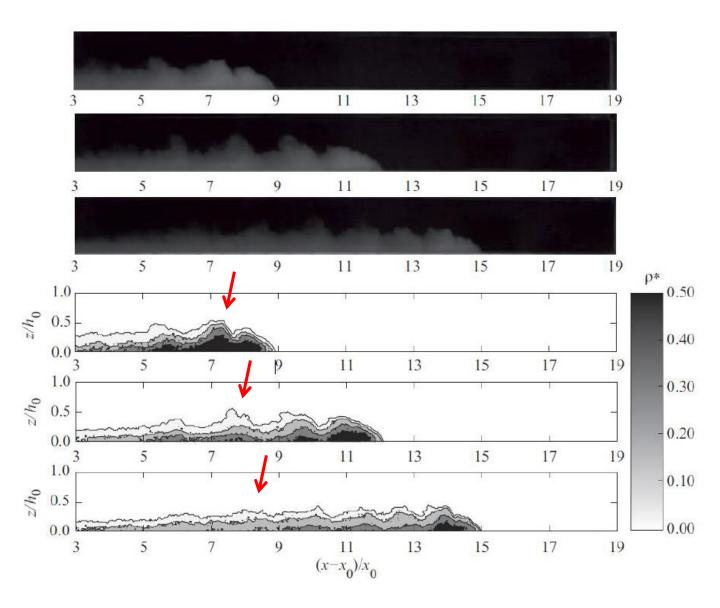


INFLUENCE OF THE VOLUME OF RELEASE

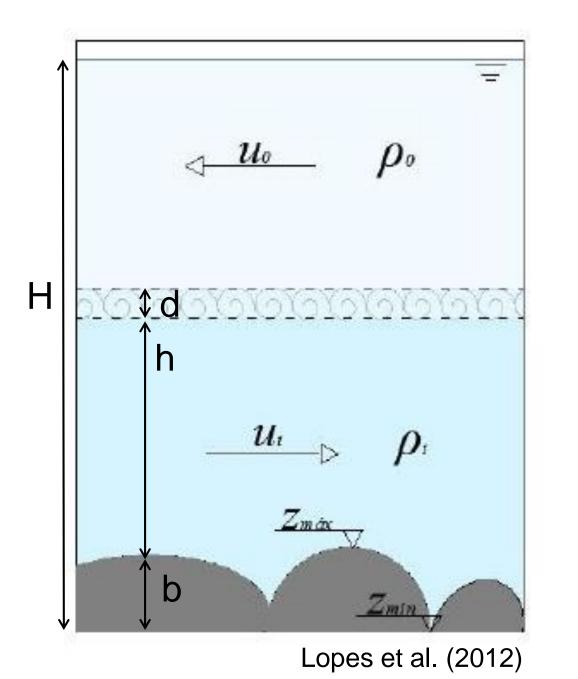


The existence and length of the body depends on the release volume

KELVIN-HELMHOLTZ BILLOWS



Density field (Nogueira et al., JHR 2013)



outer layer (ambient fluid)

mixing layer

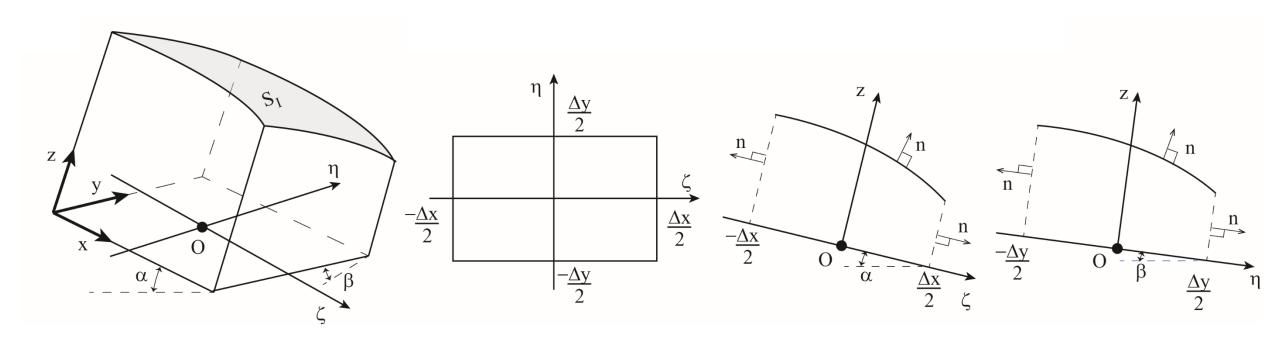
density current layer

bed layer

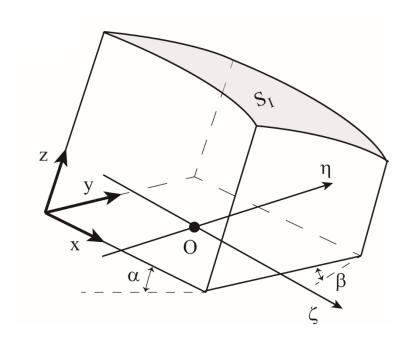
FRAMEWORK OF 2D SHALLOW WATER EQUATIONS

Sara Venuleo

Pokrajac, Venuleo & Franca (JHR, 2017)



2D SWE for mass conservation



$$\frac{\partial \langle \rho \rangle_H H}{\partial t} + \frac{\partial \langle \rho u \rangle_H H}{\partial x} + \frac{\partial \langle \rho v \rangle_H H}{\partial y} - e = 0$$

rate of change surface mass flux of mass

e is the net mass flux, per unit plan area, through the current interface S_{I}

< >_H is the depth-average operator defined as

$$\langle \psi \rangle_H(x, y, t) = \frac{1}{H} \int_{z=0}^{z=H} \psi(x, y, z, t) dz$$

2D SWE for momentum conservation

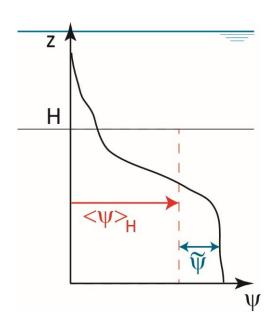
$$\begin{split} \frac{\partial \langle \rho u \rangle_h h}{\partial t} + \frac{\partial \langle \rho u u \rangle_h h}{\partial x} + \frac{\partial \langle \rho u v \rangle_h h}{\partial y} - e_u &= \\ \langle \rho - \rho_0 \rangle_h h g_x + \frac{1}{2} g \frac{\partial a_p \langle \rho - \rho_0 \rangle_h h^2}{\partial x} cos\alpha - \tau_{Bx} + \tau_{Ix} + \frac{\partial \langle \tau_{xx} \rangle_h h}{\partial x} + \frac{\partial \langle \tau_{yx} \rangle_h h}{\partial y} \end{split}$$

$$\begin{split} &\frac{\partial \langle \rho v \rangle_h h}{\partial t} + \frac{\partial \langle \rho u v \rangle_h h}{\partial y} + \frac{\partial \langle \rho v u \rangle_h h}{\partial x} - e_v = \\ &\langle \rho - \rho_0 \rangle_h h g_y + \frac{1}{2} g \frac{\partial a_p \langle \rho - \rho_0 \rangle_h h^2}{\partial y} cos\beta - \tau_{By} + \tau_{Iy} + \frac{\partial \langle \tau_{yy} \rangle_h h}{\partial y} + \frac{\partial \langle \tau_{xy} \rangle_h h}{\partial x} \end{split}$$

 e_u and e_v are the momentum fluxes (in x and y directions), per unit plan area, through the current interface S_t

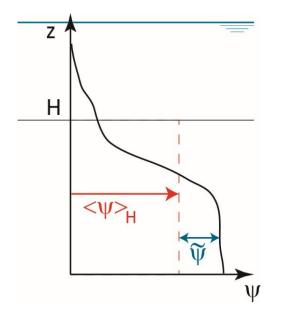
 $\langle \rho u \rangle_H, \langle \rho v \rangle_H, \langle \rho u u \rangle_h, \langle \rho v v \rangle_h, \langle \rho u v \rangle_h$

$\langle \rho u \rangle_H, \langle \rho v \rangle_H, \langle \rho u u \rangle_h, \langle \rho v v \rangle_h, \langle \rho u v \rangle_h$



$$\psi(x, y, z, t) = \langle \psi \rangle_H(x, y, t) + \tilde{\psi}(x, y, z, t)$$

$\langle \rho u \rangle_H, \langle \rho v \rangle_H, \langle \rho u u \rangle_h, \langle \rho v v \rangle_h, \langle \rho u v \rangle_h$



$$\psi(x, y, z, t) = \langle \psi \rangle_H(x, y, t) + \tilde{\psi}(x, y, z, t)$$

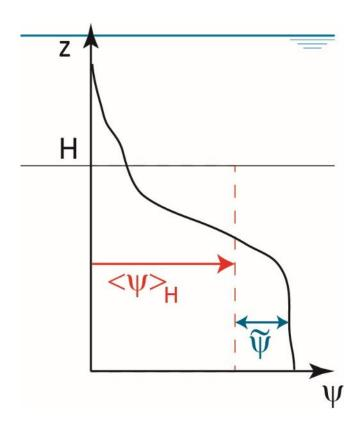
$$\langle \rho u \rangle_{H} = \left\langle \left(\langle \rho(x, y, t) \rangle_{H} + \tilde{\rho}(x, y, z, t) \right) \times \left(\langle u(x, y, t) \rangle_{H} + \tilde{u}(x, y, z, t) \right) \right\rangle_{H} = \left\langle \rho(x, y, t) \rangle_{H} \langle u(x, y, t) \rangle_{H} + \langle \tilde{\rho}(x, y, z, t) \tilde{u}(x, y, z, t) \rangle_{H} = 0$$

$$\langle oldsymbol{
ho}
angle_H \langle oldsymbol{u}
angle_H + \langle \widetilde{oldsymbol{
ho}} \widetilde{oldsymbol{u}}
angle_H$$

2D SWE for mass conservation

$$\frac{\partial \langle \rho \rangle_H H}{\partial t} + \frac{\partial \langle \rho u \rangle_H H}{\partial x} + \frac{\partial \langle \rho v \rangle_H H}{\partial y} - e = 0$$

$$\frac{\partial \langle \rho \rangle_H H}{\partial t} + \frac{\partial \langle \rho \rangle_H \langle u \rangle_H H}{\partial x} + \frac{\partial \langle \tilde{\rho} \tilde{u} \rangle_H H}{\partial x} + \frac{\partial \langle \rho \rangle_H \langle v \rangle_H H}{\partial y} + \frac{\partial \langle \tilde{\rho} \tilde{v} \rangle_H H}{\partial y} - e = 0$$



$$\psi(x, y, z, t) =$$

$$\langle \psi \rangle_H(x, y, t) + \tilde{\psi}(x, y, z, t)$$

Shape function ξ_{ψ} which leads to shape factors with which we **avoid the non-linearity**

$$\xi_{\psi}(x, y, z, t) = \frac{\psi}{\langle \psi \rangle_{H}}$$

$$\psi(x, y, z, t) = \langle \psi \rangle_{H} \xi_{\psi}$$

$$a_{\psi} = \frac{1}{H} \int_{0}^{H} \xi_{\psi} dz = 1$$

$$a_{\psi_1 \psi_2} = \frac{1}{H} \int_0^H \xi_{\psi_1} \xi_{\psi_2} dz \neq 1$$

Interaction between two vertically varying variables!

we replace a non-linear term by the product of linear terms

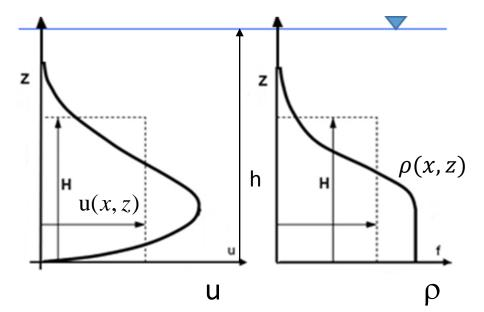
$$\frac{\langle \rho u \rangle_H}{\langle \rho u \rangle_H} = \frac{1}{H} \int_0^H \rho u dz = \frac{1}{H} \int_0^H \langle \rho \rangle_H \xi_\rho \underbrace{\langle u \rangle_H \xi_\nu}_{\rho} \underbrace{\langle u \rangle_H \xi_u}_{u} dz = \langle \rho \rangle_H \langle u \rangle_H a_{\rho u}$$

$$a_{\psi_1 \psi_2} = \frac{1}{H} \int_0^H \xi_{\psi_1} \xi_{\psi_2} dz \neq 1$$

$$\frac{\partial \langle \rho \rangle_H H}{\partial t} + \frac{\partial \langle \rho u \rangle_H H}{\partial x} + \frac{\partial \langle \rho v \rangle_H H}{\partial y} - e = 0$$

$$\frac{\partial \langle \rho \rangle_H H}{\partial t} \frac{\partial \langle \rho \rangle_H \langle u \rangle_H H}{\partial x} + \frac{\partial \langle \tilde{\rho} \tilde{u} \rangle_H H}{\partial x} + \frac{\partial \langle \rho \rangle_H \langle v \rangle_H H}{\partial y} + \frac{\partial \langle \tilde{\rho} \tilde{v} \rangle_H H}{\partial y} - e = 0$$

$$\frac{\partial \langle \rho \rangle_H H}{\partial t} + \frac{\partial \alpha_{\rho u} \langle \rho \rangle_H \langle u \rangle_H}{\partial x} + \frac{\partial \alpha_{\rho v} \langle \rho \rangle_H \langle v \rangle_H}{\partial y} - e = 0$$

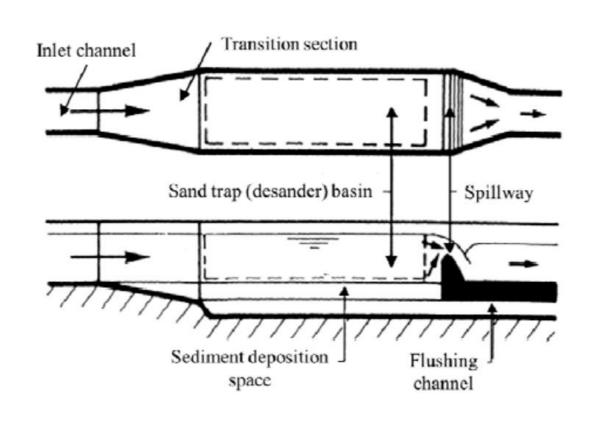


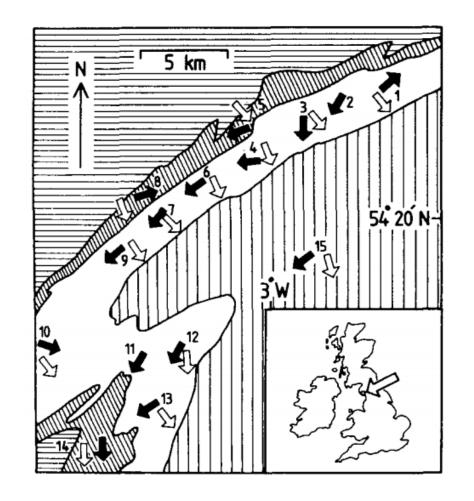
Shape factors $a_{\rho u}$ and $a_{\rho v}$ apparently depend on Froude number, slope, bed roughness, grain size, etc!

Sequeiros et al. (2010) Characteristics of velocity and excess density profiles of saline underflows and turbidity currents flowing over a mobile bed. J Hydr Eng, 136(7):412–433.

CONTAINED DENSITY CURRENTS

Theiler and Franca (Sedimentology, 2016)

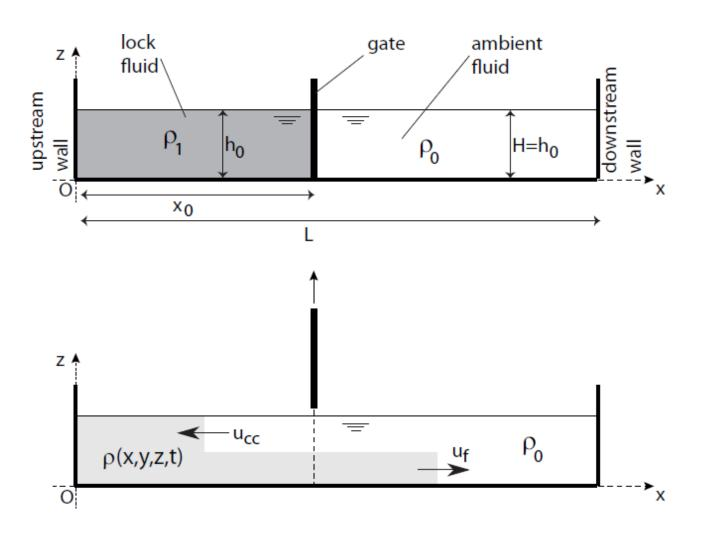




INDUSTRIAL CLARIFIERS

SEDIMENTARY BASINS

LABORATORY LOCK EXCHANGE EXPERIMENTS



Is there any **scaling** corresponding to **similarity of the kinematics** of the contained oscillations of the contained density current?

Is there a **similarity** concerning the **mixing** of the current with the ambient fluid?

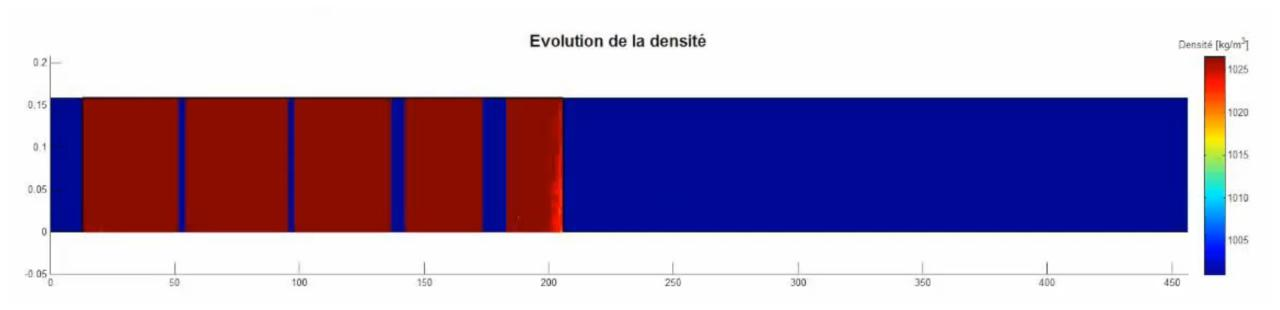


Lock-exchange currents (horizontal 4.55 m long, 0.14 m wide and 0.17 m channel)

Saline Boussinesq currents with initial densities between 1015 to 1064 kg/m³

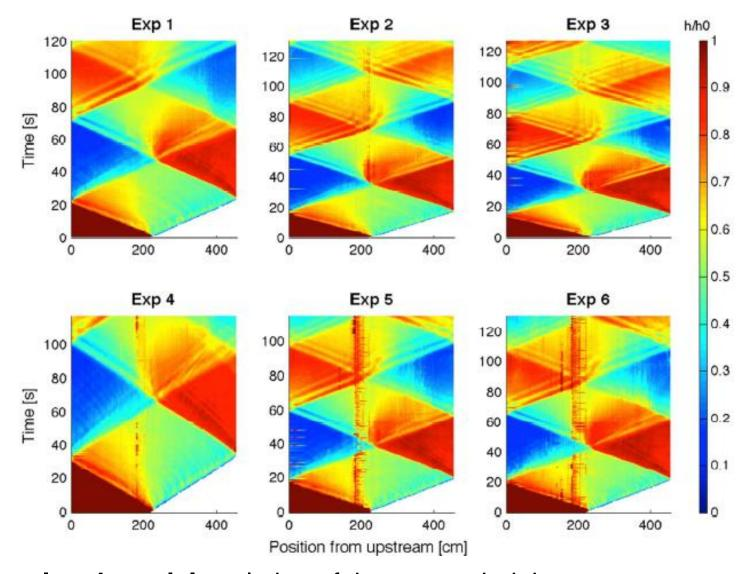
Six short tests
One long test

One test with low volume of release (for reference)



t>0.75T $x_0/L=0.50$ $r_1=1027 \text{ kgm}^{-3}$ $g=r_0/r_1=0.976$

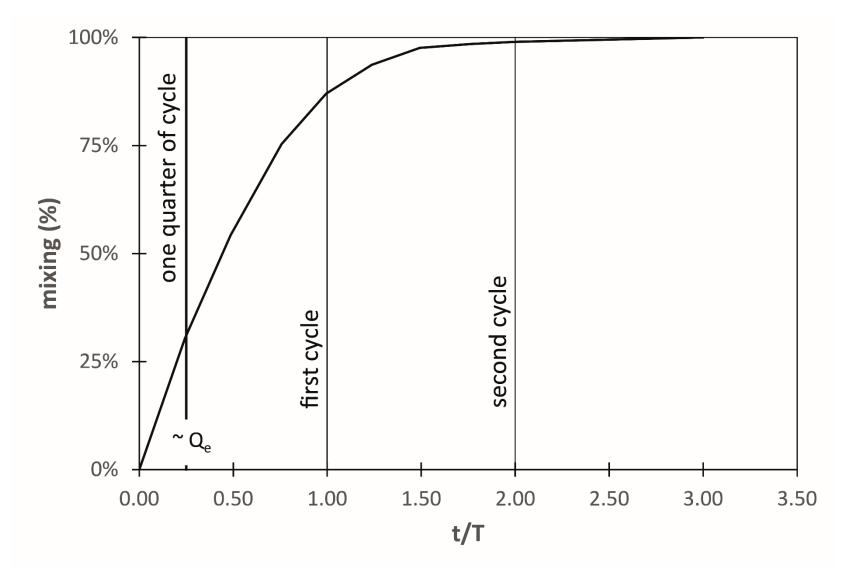
Density field measured by video analysis technique (Nogueira et al., MST 2013)



Temporal and spatial evolution of the current height

Quasi-elastic (self similar with density difference) oscillation is observed

Solitons are visible which originate in the impact



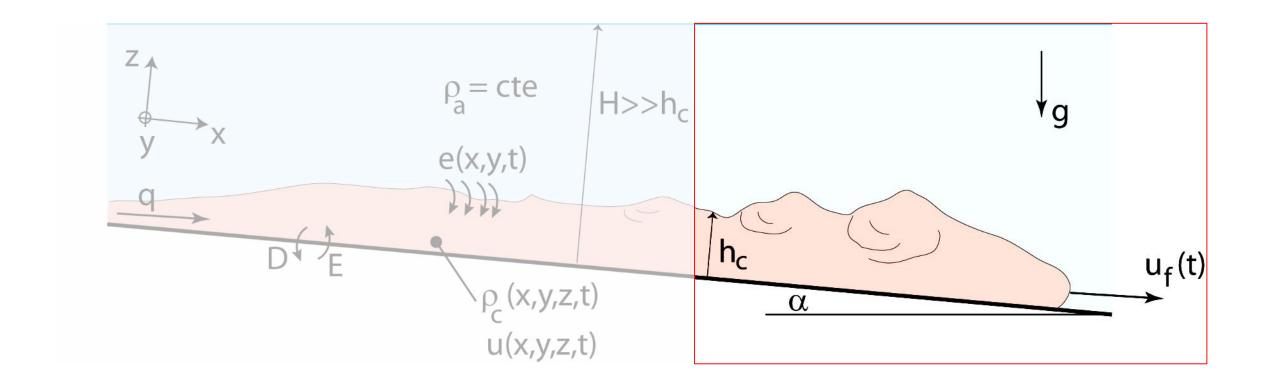
A model for current mixing is proposed based on the oscillation phase

After the first cycle of oscillation in the tank about 90% of the asymptotic total mixing

The basin reached full mixing after 2T

THE HEAD OF THE CURRENT

Nogueira et al. (EFM, 2014)



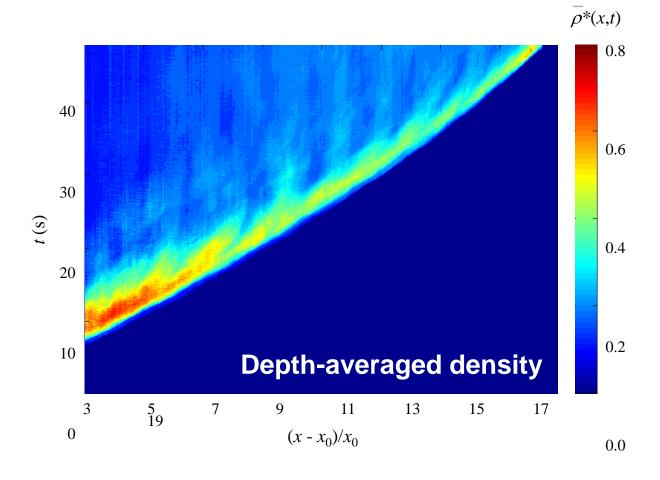
Is there any scaling corresponding to **self similar oscillations** of the head? What is the contribution of the head to the global current **entrainment**?

LABORATORY LOCK EXCHANGE EXPERIMENTS WITH LOW VOLUME OF RELEASE



Runs	D1	D2	D3	D4
$ ho_{ heta}$ (kgm ⁻³)	997.8	997.4	997.4	998.0
ρ_I (kgm ⁻³)	1014.7	1038.7	1044.6	1060.0
h_0 (m)	0.20	0.20	0.20	0.20
ε (mm)	0.0	0.0	0.0	0.0

Four initial densities in the lock were tested

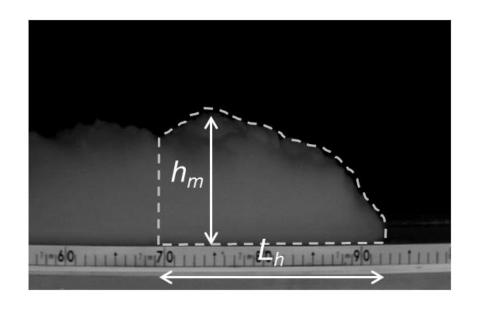


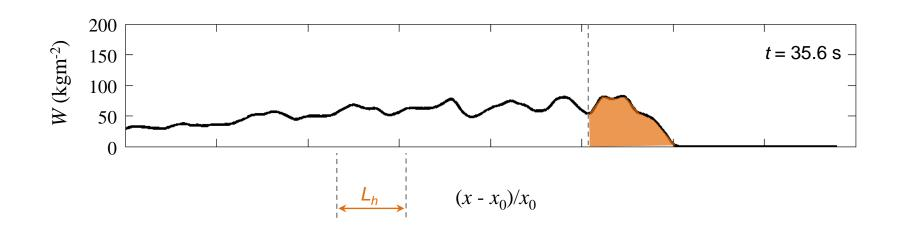
Density measured by video analysis techniques (Nogueira et al., MST 2013)

HEAD DEFINITION

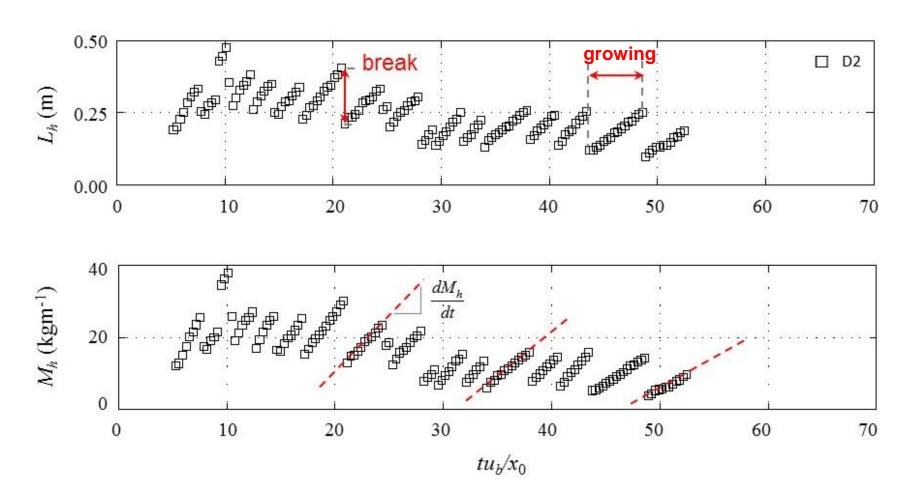
Local vertically-averaged mass

$$W(x,t) = \overline{\rho_{v}}(x,t) \cdot h(x,t)$$



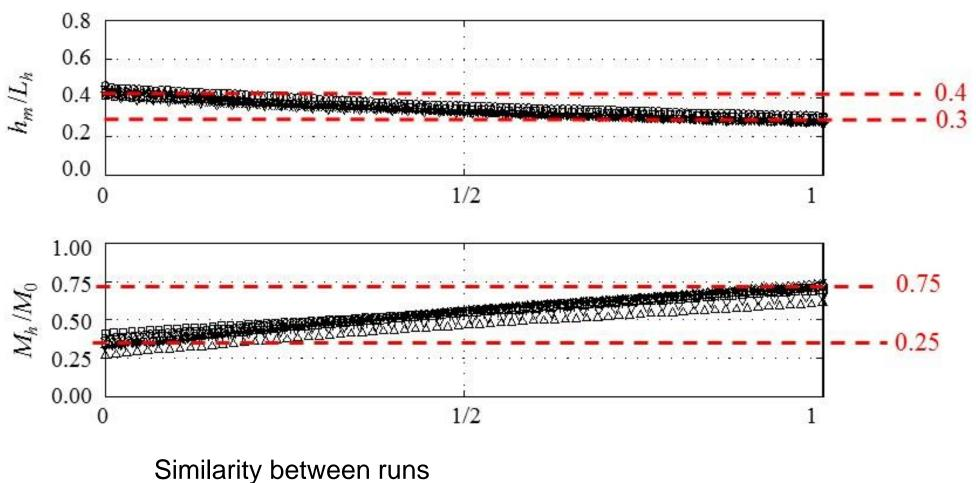


Length and mass of the head



The head presents a cycle evolution composed by periods of stretching/growing interrupted by a break

Phase-averaged cycles



Break: \rightarrow Head aspect ratio $h_m/L_h = 0.3$ (average) \rightarrow Head mass $M_h/M_0 = 0.75$ (average)

POSFACE

Basic definitions of gravity currents

Ongoing developments to define a 2D shallow water framework

Kinematics and mixing in contained density currents

Characterization of the head dynamics

RESEARCH NEEDS

Characterization of entrainment and flow resistance

Reynolds-Averaged-Depth-Integrated Navier-Stokes (RADINS)

Influence of roughness and slope in entrainment and mixing

The influence of a non-quiescent background

The influence of ambient depth

Temperature driven currents

Temperature driven currents in canopy forests (mangrove)

Erosive (self-feeding or self-accelerating) turbidity currents

Depositing (deccelerating) turbidity currents

Static mitigating measures against turbidity currents

Operational mitigating measures against turbidity currents

Guidelines for reservoir operators for dealing with turbidity currents

ACKNOWLEDGEMENTS

Sara Venuleo, École polytechnique fédérale de Lausanne (PhD student)

Helena Nogueira, Deltares, Delft (PhD in 2014, Un. Coimbra)

Quentin Theiler, SD Ingénierie Dénériaz et Pralong Sion SA (MSc in 2014, EPFL)

Claudia Adduce, University of Roma Tre

Dubravka Pokrajac, University of Aberdeen

Jessica Zordan, École polytechnique fédérale de Lausanne, Lausanne (PhD student)

Mariangela Sfouni, Université catolique de Louvain-la-Neuve (PhD student)

Foteini Kyrousi, University of Trieste (PhD student)

Andreia Lopes, Universidade NOVA de Lisboa (MSc in 2012)

Alexandre Sousa, Universidade NOVA de Lisboa (Msc in 2013)

Carmelo Juez, École polytechnique fédérale de Lausanne

Rui Ferreira, Instituto Superior Técnico, ULisbon

Benoit Spinewine, Fugro geoconsulting (Brussels)

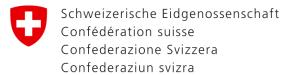
ACKNOWLEDGEMENTS





Marie Skłodowska-Curie Innovative Training Networks

http://www.seditrans.civil.upatras.gr/





FONDS NATIONAL SUISSE SCHWEIZERISCHER NATIONALFONDS FONDO NAZIONALE SVIZZERO SWISS NATIONAL SCIENCE FOUNDATION

FCT Fundação para a Ciência e a Tecnologia

MINISTÉRIO DA CIÊNCIA, TECNOLOGIA E ENSINO SUPERIOR



Mário J. Franca

After 1st October



https://www.un-ihe.org/